




PACKAGE INCULDES: 1 T-CONNECTOR 1 90° CONNECTOR 4 LARGE OETIKER CLAMPS 1 SMALL OETIKER CLAMPS

## 1. Drain coolant

2. Access thermostat housing behind firewall as required and remove all oetiker clamps



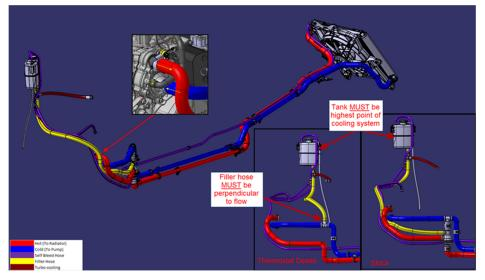
3. Label hoses to ensure proper routing



4. Remove 4 main hoses and coolant tank small hose, remove thermostat housing, vertical hose and upper T fitting and discard.




5. Connect hoses per the attached drawing



6. Crimp oetiker clamps using oetiker pliers.



7. Fill cooling system with proper coolant mixture and bleed/top up system until all air is removed and coolant reservoir is at the proper level.



## *KWICLUTCHING.COM WHALENSPEED.COM*

